# CIS at TAC Cold Start 2015: Neural Networks and Coreference Resolution for Slot Filling

Heike Adel and Hinrich Schütze Center for Information and Language Processing (CIS) LMU Munich Germany heike.adel@cis.lmu.de

## Abstract

This paper describes the CIS slot filling system for the TAC Cold Start evaluations 2015. It extends and improves the system we have built for the evaluation last year. This paper mainly describes the changes to our last year's system. Especially, it focuses on the coreference and classification component. For coreference, we have performed several analysis and prepared a resource to simplify our endto-end system and improve its runtime. For classification, we propose to use neural networks. We have trained convolutional and recurrent neural networks and combined them with traditional evaluation methods, namely patterns and support vector machines. Our runs for the 2015 evaluation have been designed to directly assess the effect of each network on the end-to-end performance of the system. The CIS system achieved rank 3 of all slot filling systems participating in the task.

# 1 Introduction

The TAC KBP Slot Filling task addresses the challenge of gathering information about entities (persons, organizations or geo-political entities) from a large amount of unstructured text data. Previous evaluations showed that this task includes a variety of challenges like document retrieval, coreference resolution, location inference, cross-document inference and relation extraction / classification. In our slot filling system, we address most of these challenges (except for cross-document inference). This paper focuses on the changes of our system compared to last year (Adel and Schütze, 2014), especially on our relation classification and coreference component. We propose to tackle relation classification with neural networks and show the importance of coreference resolution for slot filling. Additional changes which led to significant system improvements included extension and automatic selection of training data and genre specific processing of documents.

The remainder of the paper is organized as follows: First, an overview of the slot filling system is presented (Section 2). Second, the changes of the different components of the system are described in detail. The forth Section describes how we integrated coreference resolution and Section 5 presents our neural classification models. Finally, the performance of the system in the shared task is presented.

## 2 System overview

Our slot filling system is an extension of our system from last year. It addresses the slot filling task in a modular way. This has several advantages, including extensibility, componentwise analyzability and modular development. Figure 1 shows the components of our system. In order to gather information about a person, organization or geo-political entity, the following steps need to be performed:

- expansion of the query with possible aliases for the given name (alias component)
- retrieval of documents containing mentions of the entity (information retrieval component and entity linking component)

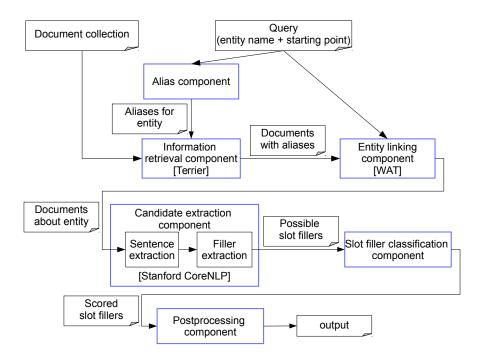


Figure 1: System overview: Basic components of the CIS slot filling system

- retrieval of sentences with mentions of the entity and possible slot fillers (candidate extraction component)
- classification of the candidates (slot filler classification component)
- postprocessing of the candidates (postprocessing component)

In the following section, our work on these different components is described in detail.

# **3** Component description

## 3.1 Alias component

For query expansion, we used a pre-compiled list of possible aliases. The aliases were obtained with JWPL (Ferschke et al., 2011), a Java-based Wikipedia interface. For this study, we used a Wikipedia dump from July 2014 and extracted all redirect information. In order to avoid noisy aliases, we implemented some basic cleaning steps like minimum length of aliases or no aliases with another named entity type as the given entity. For organizations, we also added various company-specific suffixes, such as "Corp", "Co", "Inc". For persons, we included nicknames taken from the web<sup>1</sup> into the query expansion process.

Like last year, we used only the one alias with the lowest Levenshtein distance (Levenshtein, 1966) to the name given in the query for the information retrieval component (IR alias). With this, we can cover spelling variations but reduce the number of falsly retrieved documents. For the candidate extraction module, however, we used the whole list of aliases to find as many occurrences of the entity as possible.

#### 3.2 Information retrieval component

For document retrieval, we used the open source system Terrier (Ounis et al., 2006). We indexed the evaluation documents for the cold start task after some basic cleaning steps. To retrieve documents relevant to a given person or organization, the following queries were used:

- AND combination of the elements of the given name
- AND combination of the elements of the IR alias (see Section 3.1)

<sup>&</sup>lt;sup>1</sup>http://usefulenglishru/vocabulary/mensnames, http://usefulenglishru/vocabulary/womensnames

• OR combination of the elements of the given name

We did not use phrase queries because we found that they did not work well with spelling variations. For geo-political entities, we only used the AND queries. For each entity, we extracted up to 100 documents.

## 3.3 Entity linking component

The entity linking component was newly introduced into our 2015 system. We did not use it for all runs since we wanted to investigate its impact on the end-to-end performance. The component used WAT (Piccinno and Ferragina, 2014) to determine to which Wikipedia entity the entity given by the query belongs to. Then, for each document returned by the information retrieval document, we checked whether the mention in the document refers to the same Wikipedia entity as the query. In case of a mismatch, the document was ignored by the end-to-end system.

## 3.4 Candidate extraction component

To find sentences with the entity in the retrieved documents, we applied fuzzy string matching (based on Levenshtein distance) and automatic coreference resolution. For coreference resolution, we used Stanford CoreNLP (Manning et al., 2014). More details and analysis on this topic are presented in Section 4.

After extracting sentences with mentions of the given entity, the system looked for possible fillers for the slot from the query. Similar to last year, we applied named entity recognition (with CoreNLP) and a manual mapping from slots to possible named entity types of their fillers. For string slots like per:title or per:charges, we assembled lists of possible filler values based on Freebase (Bollacker et al., 2008). In difference to last year, we used larger lists and also performed manual cleaning steps to improve their precision.

Furthermore, we immediately filtered impossible filler candidates like floating point answers for number of employees of a company or age of a person.

In difference to last year, our candidate extraction module has a recall of 55% to 62% on the 2013 and 2014 evaluation data. Hence, its performance has

been doubled by keeping the number of false positive extractions almost constant.

**Genre-specific document processing.** The TAC 2015 evaluation corpus consists of news and discussion forum documents. Those genres have different characteristics. Thus, it is reasonable to process them in different ways. In our system, we applied special steps to discussion forum documents, such as ignoring text inside <quote> tags, normalizing casing of strings (e.g. mapping "sErVice" to "service"), and using another flag for the sentence splitting component of Stanford CoreNLP.

## 3.5 Slot filler classification component

In this evaluation, we used a variety of classifiers to decide whether an extracted filler candidate is a valid filler for the given slot. In particular, we used the distant supervised patterns by (Roth et al., 2013), and trained support vector machines (SVMs) with the same features as in our last year's system (Adel and Schütze, 2014) as well as two neural networks: a convolutional neural network and a recurrent neural network. The classification component applied all these models to score the context of a given entity - filler candidate pair. Their scores were then combined by linear interpolation. The interpolation weights were tuned based on previous TAC evaluation data.

**Training data creation.** For the SVM and the neural networks, we created a larger set of training examples compared to last year. We used distant supervision with Freebase relation instances (Bollacker et al., 2008) and the following corpora:

- TAC source corpus (LDC2013E45)
- NYT corpus (LDC2008T19)
- subset of ClueWeb<sup>2</sup>
- Wikipedia
- Freebase description fields

Negative examples were created in the same way as last year (by extracting sentences with entity pairs with the correct named entity tags for the given slot

<sup>&</sup>lt;sup>2</sup>http://lemurproject.org/clueweb12

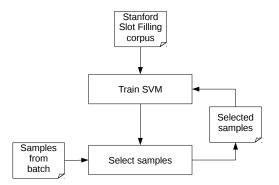


Figure 2: Training data selection process

that do not hold the negative relation according to Freebase). However, we also cleaned them with trigger words and patterns: If a trigger/pattern of the negative relation appears in the sentence, we would not include it into the set of negative examples.

Training data selection. With this data creation process, we extracted a huge amount of data with noisy labels. To reduce the number of wrong labels, we performed an automatic training data selection process. First, we divided the extracted training samples into k batches. Then, we trained one SVM per slot on the annotated slot filling data which was released by Stanford last year (Angeli et al., 2014). Thus, the classifiers have been trained on data with presumably correct labels and should, therefore, be able to help in the process of selecting additional data. For each batch of training samples, we used the classifiers to predict labels for the samples and selected those samples for which the distant supervised label corresponded to the predicted label and the classifier had a high confidence. Those samples were, then, added to the training data of the SVMs and the SVMs were re-trained to predict the labels for the next batch. This process is depicted in Figure 2. The obtained training data set was then used to train the different classifiers.

**Classification models.** Based on the resulting data, one SVM, CNN and RNN was trained per slot. The neural networks are described in detail in Section 5. To reduce redundant training, we trained only one classifier for a slot and its inverse. We also merged the "city", "country" and "stateorprovince" slots to one "location" slot since we expect their fillers to appear in the same contexts.

Although we used many different sources to create training data, there were still slots for which not enough training data could be extracted. Hence, no classifiers could be trained for them. Those slots were: per:charges, per:other\_family, per:religion, org:date\_dissolved, org:number\_of\_employees\_members,

org:political\_religious\_affiliation, org:shareholders. For them, we only used pattern matching in the classification module.

**Development data.** In order to optimize the parameters of the models on data which is as clean as possible, we automatically extracted sentences which correspond to the manually labeled system outputs from the previous slot filling evaluations. Due to differences in the offset calculation of some systems, not all available data could be used but the resulting development data set still has a reasonable number of examples with presumably clean labels. For more details on the development data and a script to reproduce the data, see (Adel et al., 2016).

## 3.6 Postprocessing component

Finally, the classification component results were postprocessed. This included the following steps.

**Output thresholds.** Filler candidates with a classification score below a certain threshold were discarded. The thresholds are slot-specific and have been tuned automatically on previous evaluation data. This had outperformed slot independent thresholds in our last year's system. For hop1 of one-hop queries, we increased the thresholds by 0.1 in order to reduce the number of false positive answers.

**Location disambiguation.** As mentioned in Section 3.5, we did not distinguish between cities, states or provinces, and countries in the classification component. Before outputting the results, however, the extracted locations needed to be disambiguated. The system decided based on city-, state- and country lists<sup>3</sup> whether the location was a city, a state or province or a country.

<sup>&</sup>lt;sup>3</sup>http://www.listofcountriesoftheworld. com, http://en.wikipedia.org/wiki/List\_of\_ U.S.\_state\_abbreviations, Freebase

**Location inference.** Based on city-to-state, cityto-country and state-to-country mappings extracted from Freebase, we performed location inference for the case that our system found a city or state while the given slot was a state or country.

**Date normalization.** For date slots, the extracted fillers were normalized to the output format (YYYY-MM-DD).

Filler candidate ranking. The extracted filler candidates were ranked according to their classification score. For single-valued slots, only the top filler candidate was output. For list-valued slots, the top N filler candidates were output. (N is slot-dependent and has been tuned on previous evaluation data in order to increase the precision of the system.)

## 4 Coreference resolution for slot filling

The importance of coreference resolution for slot filling has been shown before (Min and Grishman, 2012; Pink et al., 2014). Prior to the 2015 evaluations, we have investigated several aspects of coreference resolution in detail. We found several common errors of automatic coreference resolution that affect the end-to-end performance of the slot filling system. These errors include wrongly linked pronoun chains (pronouns linked to the wrong entity), unlinked pronoun chains (chains consisting of only pronouns) and no recognition of nominal anaphora (e.g., phrases like "the 30-year-old" are usually not recognized as being coreferent to an entity). For the last class of errors, we have developed a heuristic to deal with them: If the entity from the query occurs in sentence t and sentence t + 1 starts with a phrase like "the XX-year-old", "the XX-based company", "the XX-born" and this phrase is not followed by another entity, there is a high chance that this phrase is coreferent to the entity.

In order to reduce the runtime of our slot filling system, we pre-processed the TAC source corpus and 2015 evaluation corpus with coreference information. We have not processed all documents of the source corpus yet but so far we have extracted about 36M coreference chains with a total number of 126M mentions. This resource will be publicly available to the community.<sup>4</sup>

In contrast to last year, we did not only use coreference information for the entities from the queries but also for the fillers if the filler type was a person. Especially due to the newly introduced inverse slots, this turned out to improve the recall of the system considerably (e.g. consider the slot org:students and the sentence "He went to University of Munich.")

In end-to-end experiments, we have found that the slot filling system is able to extract up to 12% more true positive slot fillers if it uses coreference resolution. While it also finds more false positive slot filler candidates in the candidate extraction step, almost all of these are ruled out by classification. Hence, coreference resolution turned out to be a very important component in our slot filling system. In contrast to last year, we did not submit a run dedicated to coreference resolution this time. However, we ran our system without the coreference resolution component after the official evaluation to analyze its effect on the 2015 evaluation data. We report the results in Section 6.2.

# 5 Neural networks for slot filling

This section describes the neural networks which we trained to extend our candidate classification component. All of them used word embeddings to represent the words in the input sentence. The embeddings have been trained with word2vec (Mikolov et al., 2013) on English Wikipedia.

## 5.1 Convolutional neural networks

Convolutional neural networks (CNNs) have been applied successfully to natural language processing (Collobert et al., 2011; Kalchbrenner et al., 2014) in general and relation classification (Zeng et al., 2014; Dos Santos et al., 2015) in particular. We propose to also integrate them into an end-to-end slot filling system. In contrast to prior work, we trained them on noisy distant supervised training data. Our results show that they were still able to learn meaningful sentence representations.

CNNs are promising models for slot filler candidate classification out of two reasons: (i) they create sentence representations and extract n-gram based features independent of the position in the sentence,

<sup>&</sup>lt;sup>4</sup>We will provide it upon request by email.

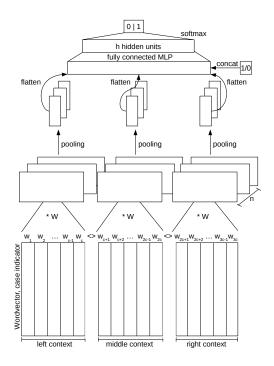


Figure 3: Convolutional neural network for slot filling

(ii) they use word embeddings as input and, thus, are able to recognize similar words or phrases (which are expected to have similar vectors).

For classification, we split the input sentence into three parts: (1) the context left of entity and filler candidate, (2) the context between entity and filler candidate, (3) the context right of entity and filler candidate. Convolution and max pooling were applied to each of these three parts individually. The weights for convolution, however, were shared to be able to recognize relevant n-grams independent of their position in the input sentence. Afterwards, the results were concatenated to one large vector. This vector was extended with a flag indicating whether the entity or the filler candidate appeared first in the sentence. Then, it was passed to a multi-layer perceptron consisting of a hidden layer and a softmax layer for classification. The output of the network was binary: 1 if the context represented the given slot and 0 if it did not.

Figure 3 depicts the structure of the CNN.

#### 5.2 Recurrent neural networks

Recurrent neural networks (RNNs) have been applied successfully to language modeling (Mikolov et al., 2011). Socher et al. (2012) used recursive neural

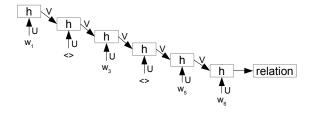


Figure 4: Uni-directional RNN for slot filling

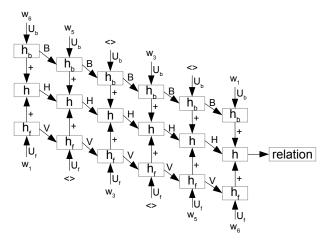


Figure 5: Bi-directional RNN for slot filling

networks based on dependency parse trees for relation classification. In this work, we have integrated RNNs into our slot filling system. In particular, we trained three different types of RNNs: (1) a traditional forward RNN, (2) a bi-directional RNN, (3) a bi-directional RNN trained in a multi-task fashion. All RNNs first processed the whole sentence word by word and performed a relation classification step with a softmax layer afterwards. The forward RNN processed the sentence only once, accumulated the features of the input (represented by word embeddings) in its hidden layer and predicted whether the input sequence was valid for the given slot. The bidirectional RNN processed the sentence twice: from word 1 to word n as well as from word n to word 1. It calculuated hidden layers for both directions and accumulated them by summing their values for the final prediction. The multi-task RNN predicted the type of the next word (first relation argument, second relation argument or other) at each time step and used this predicted type as an additional input for the next word. In the slot filling system, we evaluated all three RNNs and took the decision of the

		P	R	F1
hop 0	run 1	57.60	12.85	21.02
hop 0	run 2	31.67	23.97	27.29
hop 0	run 3	29.87	26.50	28.08
hop 0	run 4	31.71	24.13	27.41
hop 0	run 5	19.11	22.32	20.59
hop 1	run 1	15.89	1.89	3.38
hop 1	run 2	10.46	6.33	7.89
hop 1	run 3	14.13	5.89	8.31
hop 1	run 4	11.82	7.00	8.79
hop 1	run 5	5.08	4.11	4.54
all	run 1	46.15	8.30	14.07
all	run 2	23.99	16.65	19.66
all	run 3	25.93	17.94	21.21
all	run 4	24.63	17.02	20.13
all	run 5	14.48	14.76	14.62

Table 1: End-to-end results, CSLDC max micro

most confident RNN as the final score.

Figures 4 and 5 depict the structures of the RNNs.

#### 6 Slot filling evaluation

#### 6.1 Submitted runs

We submitted the following runs to the official evaluation 2015:

**Run 1: High precision.** Similar to our second run, this run used patterns, SVMs and CNNs for classifying the filler candidates. However, it only reported answers with high confidences (it added 0.2 to the output thresholds). It can, thus, be considered a high precision run.

**Run 2: Patterns + SVM + CNN.** This run can be considered as our base run. All the other runs added or omitted one feature compared to this run in order to directly assess its impact on the end-to-end performance. In this run, we used patterns, SVMs and CNNs in the classification module.

**Run 3: Patterns + SVM + CNN + RNN.** This run added RNN models as described in Section 5.2 to the classification component.

**Run 4: Entity linking.** In this run, we applied the same classification module as in run 2. Additionally, we used entity linking and only considered those documents for filler candidate extraction which included mentions of the same entity as the entity from the query (see Section 3.3).

Rank	Team	F1
1	Stanford	31.06
2	UGENT	22.38
3	CIS	21.21
4	UMass	17.20
5	UWashington	16.44

Table 2: End-to-end result (CSLDC max micro) compared to other slot filling teams

**Run 5: Patterns + SVM.** In order to assess the effect of adding neural networks to the classification module, we only used traditional classification methods in this run (patterns and SVMs).

#### 6.2 Results and analysis

Table 1 shows detailed results of our runs. The performance trends of the different runs are similar across both hops and their combination ("all"): Run 1 had the highest precision but lowest recall, run 3 and 4 (with RNNs and entity linking, respectively) led to the best F1 score. Compared to other slot filling systems, run 3 achieved rank 3 (see Table 2).

In experiments on previous evaluation data (2013 and 2014, slot filling track), entity linking led to recall losses due to wrong decisions of the entity linker. We suspect that the superior performance in this evaluation could be explained by a large amount of ambiguous entity names (larger than in previous evaluations).

The RNNs (run 3) added small but consistent improvements to the final performance.

It is important to note that the performance difference of run 5 (without neural networks) to run 2 and run 3 (with neural networks) was quite large (about 6 F1 points). This shows the impact of neural networks. They improved the relation classification and, thus, the end-to-end performance a lot even though they had been trained on noisy (distant supervised) training data.

**Impact of coreference.** After the official submissions, we ran the base run of our system (run 2) again without coreference resolution in the candidate extraction step. Table 3 shows the end-to-end results when using coreference ("run 2") and when omitting it ("- coref"). The number of true positives was reduced considerably (from 361 to 321) when

		Р	R	F1
hop 0	run 2	31.67	23.97	27.29
hop 0	- coref	19.33	22.40	20.75
hop 1	run 2	10.46	6.33	7.89
hop 1	- coref	5.32	4.11	4.64
all	run 2	23.99	16.65	19.66
all	- coref	14.83	14.81	14.82

Table 3: Impact of coreference resolution on end-to-end results, CSLDC max micro

the system did not use coreference information. The number of false positives was also lower, but the final results show that the impact of the number of true positives was larger: The F1 scores dropped by almost 5 points when omitting coreference resolution.

# 7 Conclusion

This paper presented the CIS system for the TAC KBP Cold Start Slot Filling evaluation 2015. The system has been built upon our system from last year. This paper showed the differences to our last year's system and paid special attention to the classification and coreference module. To improve the integration of coreference resolution, we have prepared a resource and performed several analysis. For the classification of slot filler candidates, we proposed to use neural networks and showed that they improved end-to-end performance by a large margin. Our system achieved rank 3 of all slot filling systems in the official evaluations.

## Acknowledgments

Heike Adel is a recipient of the Google European Doctoral Fellowship in Natural Language Processing and this research is supported by this fellowship. This work was also supported by DFG (grant SCHU 2246/4-2).

We would like to thank Pankaj Gupta for his eager support with the RNN models.

## References

- Heike Adel and Hinrich Schütze. 2014. Tac kbp 2014 slot filling shared task: Baseline system for investigating coreference. In *TAC*.
- Heike Adel, Benjamin Roth, and Hinrich Schütze. 2016.

Comparing convolutional neural networks to traditional models for slot filling. In *NAACL*.

- Gabor Angeli, Julie Tibshirani, Jean Y. Wu, and Christopher D. Manning. 2014. Combining distant and partial supervision for relation extraction. In *EMNLP*.
- Kurt Bollacker, Colin Evans, Praveen Paritosh, Tim Sturge, and Jamie Taylor. 2008. Freebase: a collaboratively created graph database for structuring human knowledge. In *SIGMOD international conference on Management of data*. ACM.
- Ronan Collobert, Jason Weston, Léon Bottou, Michael Karlen, Koray Kavukcuoglu, and Pavel Kuksa. 2011. Natural language processing (almost) from scratch. *JMLR*.
- Cícero Nogueira Dos Santos, Bing Xiang, and Bowen Zhou. 2015. Classifying relations by ranking with convolutional neural networks. In *ACL*.
- Oliver Ferschke, Torsten Zesch, and Iryna Gurevych. 2011. Wikipedia revision toolkit: Efficiently accessing wikipedia's edit history. In ACL-HLT System Demonstrations. ACL.
- Nal Kalchbrenner, Edward Grefenstette, and Phil Blunsom. 2014. A convolutional neural network for modelling sentences. In *ACL*.
- Vladimir I Levenshtein. 1966. Binary codes capable of correcting deletions, insertions and reversals. In *Soviet physics doklady*.
- Christopher D. Manning, Mihai Surdeanu, John Bauer, Jenny Finkel, Steven J. Bethard, and David McClosky. 2014. The Stanford CoreNLP natural language processing toolkit. In ACL System Demonstrations.
- Tomas Mikolov, Stefan Kombrink, Anoop Deoras, Lukar Burget, and Jan Cernocky. 2011. RNNLM-recurrent neural network language modeling toolkit. In *ASRU Workshop*.
- Tomas Mikolov, Kai Chen, Greg Corrado, and Jeffrey Dean. 2013. Efficient estimation of word representations in vector space. In *Workshop at ICLR*.
- Bonan Min and Ralph Grishman. 2012. Challenges in the knowledge base population slot filling task. In *LREC*.
- Iadh Ounis, Gianni Amati, Vassilis Plachouras, Ben He, Craig Macdonald, and Christina Lioma. 2006. Terrier: A high performance and scalable information retrieval platform. In SIGIR Workshop on Open Source Information Retrieval (OSIR). ACM.
- Francesco Piccinno and Paolo Ferragina. 2014. From tagme to wat: a new entity annotator. In *First interna-tional workshop on Entity recognition & disambigua-tion.*
- Glen Pink, Joel Nothman, and James R Curran. 2014. Analysing recall loss in named entity slot filling. In *EMNLP*.

- Benjamin Roth, Tassilo Barth, Michael Wiegand, Mittul Singh, and Dietrich Klakow. 2013. Effective slot filling based on shallow distant supervision methods. In *TAC*.
- Richard Socher, Brody Huval, Christopher D Manning, and Andrew Y Ng. 2012. Semantic compositionality through recursive matrix-vector spaces. In *EMNLP*-*CoNLL*.
- Daojian Zeng, Kang Liu, Siwei Lai, Guangyou Zhou, and Jun Zhao. 2014. Relation classification via convolutional deep neural network. In *COLING*.